Casework for Healthcare



## plural:

PLURALSTUDIOS.COM

Doctor's Dictation

Casework for Healthcare

#### Features

Reconfigurable rail-and-cleat wall system One-piece solid-surface Work Surface with integrated sink and backsplash Durable, easy-cleaning high-pressure laminate Undermount soft-close drawer glides Soft-close door hinges Five pulls in three finishes, including two antibacterial options

#### Options

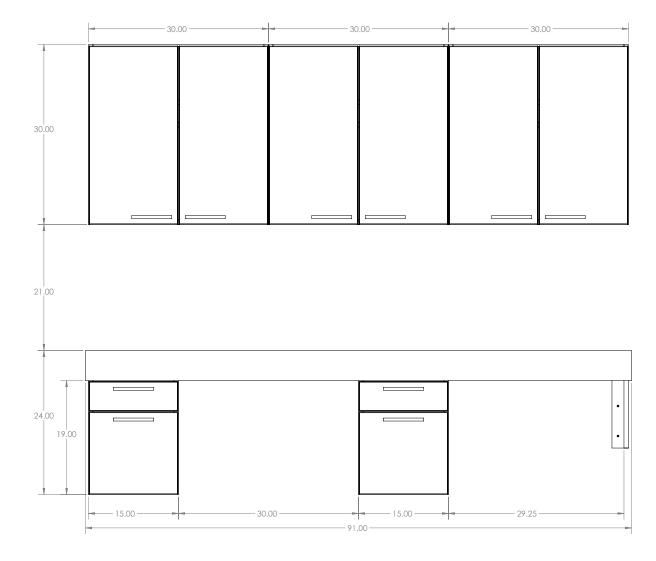
ADA-compliant sink Base Cabinet Glove Box with solid-surface face plate Trash pull-out Integrated solid-surface sidesplash Solid-surface and laminate Work Surfaces

**Design** Dave Simon and Gary Cruce

Casework for Healthcare

Doctor's Dictation \$12,173.00 List

vu-3030 (x3)
Two-door Upper Cabinet
vw-LAM-90
Laminate Work Surface
vB-2D15 (x2)
Two-drawer Base Cabinet
CANTILEVER
Support bracket
vP3 (x10)
Pull Four



### plural:

### Casework for Healthcare

#### FINISHES TO SPECIFY

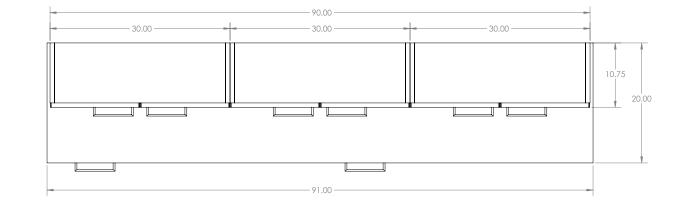
□ Laminate on Upper Cabinets

Laminate on Work Surface

□ Laminate on Base Cabinets

□ Pull style

Pull finish



### plural:

For help with configurations, pricing, specifications, lead time, and more: pluralstudios.com/contact.

Specifications

PLURALSTUDIOS.COM

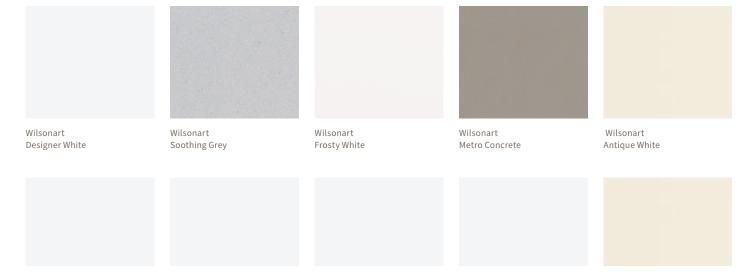
Casework for Healthcare





### Casework for Healthcare

Countertops and Glove Dispenser Face Plates



Sink Basins are Designer White with all countertop colors except Antique White.

## plural:

### Casework for Healthcare



**One** Black, Chrome, Nickel



**Two** Chrome antibacterial, Nickel antibacterial



**Three** Black, Chrome, Nickel







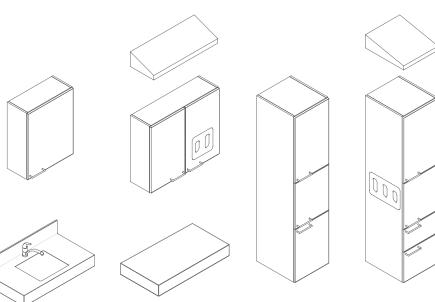
**Five** Black, Chrome, Nickel

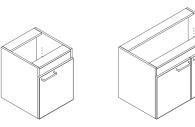


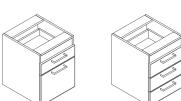
Nickel

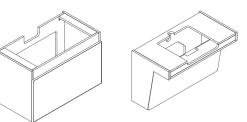
## plural:

Casework for Healthcare











### Statement of Line

### Optional Sloped Top for all Upper Cabinets and Towers

Optional Glove Box: two-hole or three-hole in doors and Tower sides

15 to 24 inches wide (one-door)

30 and 36 inches wide (two-door)

Three-door, three-door with trash pull-out, two-door/two-drawer

#### WORK SURFACES

□ Towers: 18 inches wide

UPPER CABINETS AND TOWERS Upper Cabinets:

- One-piece solid-surface Work Surface with integrated sink, backsplash, and optional sidesplash: 24 to 72 inches wide
- Sink Basin at left, center, or right
- Laminate Work Surfaces up to
- 90 inches wide

#### **BASE CABINETS**

- □ One-door, two-door, two-drawer. three-drawer: 15 to 36 inches wide
- Standard sink cabinets: 24 to 36 inches wide
- □ ADA sink cabinets:
- 30 or 36 inches wide



### pluralstudios.com/ventura

#### FINISHES

Upper Cabinets: Moonstone laminate Work Surface: Ebony Recon laminate Base Cabinets: Ebony Recon laminate Pull Four: Black



Find your very own Plural rep at **pluralstudios.com/rep-locator**.

