Casework for Healthcare



plural:

Small Exam Room C

Casework for Healthcare

Features

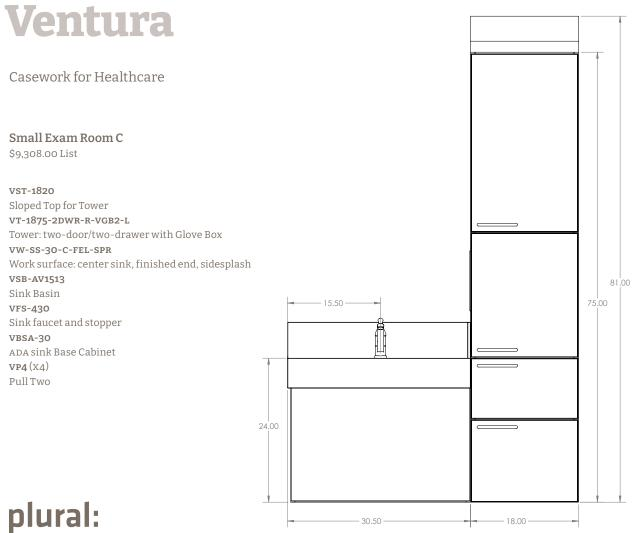
Reconfigurable rail-and-cleat wall system
One-piece solid-surface Work Surface with
integrated sink and backsplash
Durable, easy-cleaning high-pressure laminate
Undermount soft-close drawer glides
Soft-close door hinges
Five pulls in three finishes, including
two antibacterial options

Options

ADA-compliant sink Base Cabinet
Glove Box with solid-surface face plate
Trash pull-out
Integrated solid-surface sidesplash
Solid-surface and laminate Work Surfaces

Design

Dave Simon and Gary Cruce

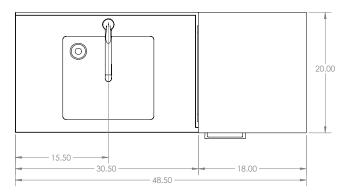


Specifications

Casework for Healthcare

FINISHES TO SPECIFY

- □ Laminate on Sloped Top
- □ Laminate on Tower
- □ Laminate on Base Cabinet
- □ Solid-surface Glove Box
- □ Solid-surface Work Surface
- □ Solid-surface Sink Basin
- □ Pull style
- □ Pull finish



plural:

For help with configurations, pricing, specifications, lead time, and more: ${\bf plural studios.com/contact}.$

Specifications

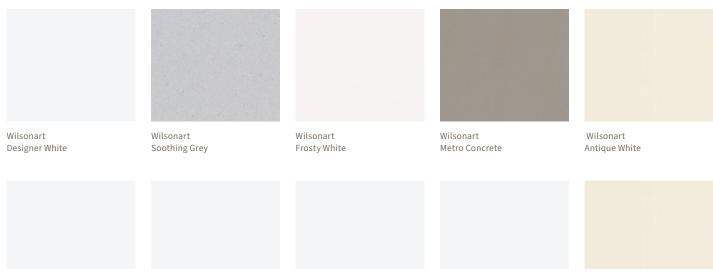
Casework for Healthcare

Nevamar Chalk White Wilsonart Platinum Wilsonart Mushroom Wilsonart Classic Wilsonart Portico Nevamar Gunmetal Nevamar Jett Black S7024 5013-38 Linen 4943-38 Teak 8210-38 S6020 S6053SM D315-38 Wilsonart Designer Formica Moonstone Formica Fossil Pionite Bankers Gray Wilsonart Battleship Nevamar Wrought Formica Terril White D354 2297-58 7972-58 5349-58 SG214 5014-38 Iron S6054 Wilsonart Manitoba Wilsonart Uptown Wilsonart River Wilsonart Pinnacle Formica Sorrel Cherry Wilsonart Asian Night Wilsonart Ebony Maple 7911-38 Cherry 7937-38 Walnut 7992-38 5886-58 Recon 7997-38 Walnut 7971-38 7949-38 Formica Sail White Wilsonart Magnolia Wilsonart Crisp Linen Formica Blond Cedar Wilsonart Beigewood Nevamar Siren Maple 463-58 5012-38 4942-38 8576-58 7850-38 WM0005T Formica Just Rose Formica White Ash Nevamar Platinum Wilsonart Grey Pionite Ascot Elm Wilsonart Casual Wilsonart 5th Ave Elm 8858-58 Linen 4944-38 8841-58 Gray S6023 1500-38 WE250 966-38



Casework for Healthcare

Countertops and Glove Dispenser Face Plates



Sink Basins are Designer White with all countertop colors except Antique White.

Casework for Healthcare



One Black, Chrome, Nickel



Two
Chrome antibacterial,
Nickel antibacterial



Three Black, Chrome, Nickel



Four Black, Chrome, Nickel



Five Black, Chrome, Nickel



Black

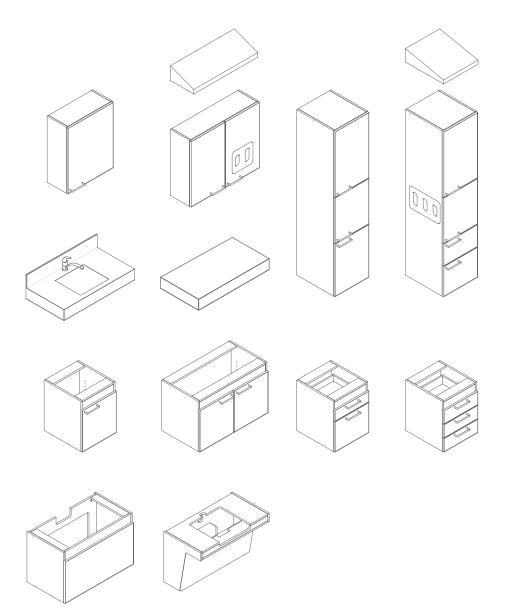


Chrome



Nickel

Casework for Healthcare



UPPER CABINETS AND TOWERS

- Upper Cabinets:15 to 24 inches wide (one-door)30 and 36 inches wide (two-door)
- Towers:

 18 inches wide
 Three-door, three-door with trash
 pull-out, two-door/two-drawer
- Optional Sloped Top for all Upper Cabinets and Towers
- □ Optional Glove Box: two-hole or three-hole in doors and Tower sides

WORK SURFACES

- One-piece solid-surface Work
 Surface with integrated sink,
 backsplash, and optional
 sidesplash: 24 to 72 inches wide
- $\hfill\Box$ Sink Basin at left, center, or right
- Laminate Work Surfaces up to 90 inches wide

BASE CABINETS

- One-door, two-door, two-drawer, three-drawer:15 to 36 inches wide
- Standard sink cabinets:24 to 36 inches wide
- □ ADA sink cabinets: 30 or 36 inches wide





pluralstudios.com/ventura

FINISHES

Sloped Top: Pinnacle Walnut laminate
Tower: Pinnacle Walnut laminate
Glove Box: Frosty White solid surface
Work Surface: Frosty White solid surface
Sink Basin: Designer White solid surface
Base Cabinet: Pinnacle Walnut laminate
Pull Two: Nickel

Find your very own Plural rep at pluralstudios.com/rep-locator.

